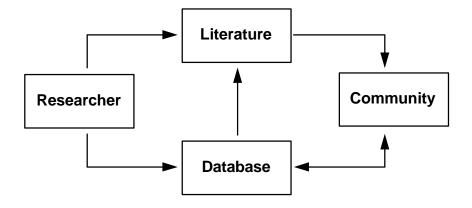


This line, and the material below the line, are for identification purposes only, and are NOT part of the figure.

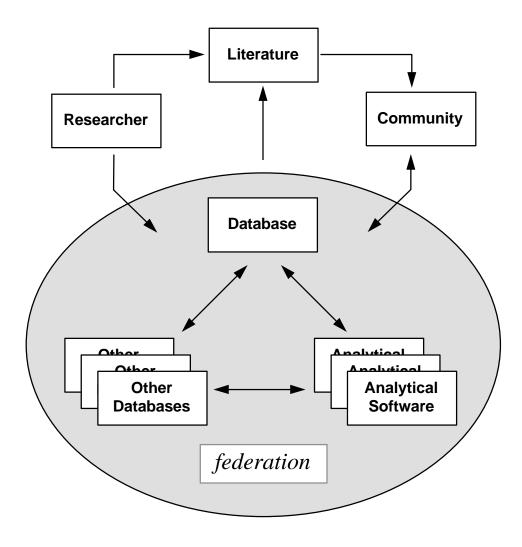


This line, and the material below the line, are for identification purposes only, and are NOT part of the

Manuscript

Figure.

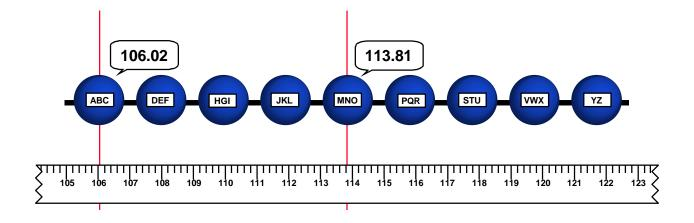
Figure



This line, and the material below the line, are for identification purposes only, and are NOT part of the figure.

Manuscript Figure.

Author(s): ROBBINS

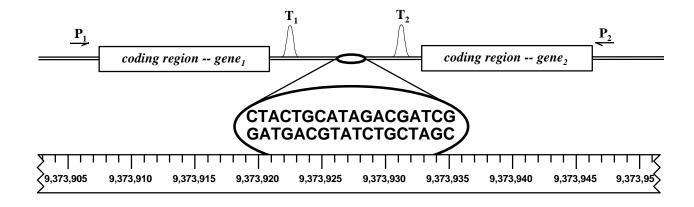


This line, and the material below the line, are for identification purposes only, and are NOT part of the

Manuscript

Figure.

Figure

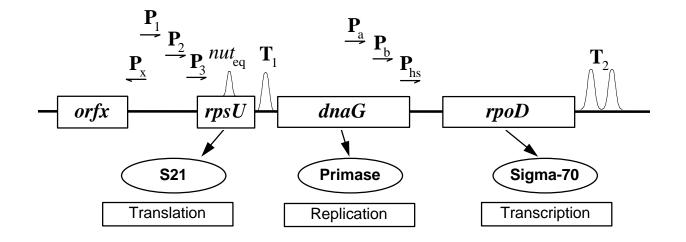


This line, and the material below the line, are for identification purposes only, and are NOT part of the

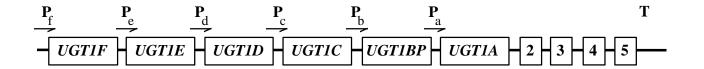
Manuscript

Figure.

Figure



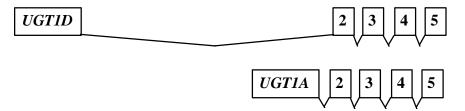
This line, and the material below the line, are for identification purposes only, and are NOT part of the figure.



phenol UDP-glucuronosyltransferase:




bilirubin UDP-glucuronosyltransferases:



This line, and the material below the line, are for identification purposes only, and are NOT part of the figure. Figure

Manuscript

Ordered List:



 gene
 locus

 B
 0.0

 C
 1.0

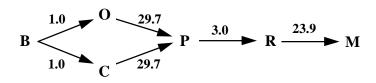
 O
 1.0

 P
 30.7

 R
 33.7

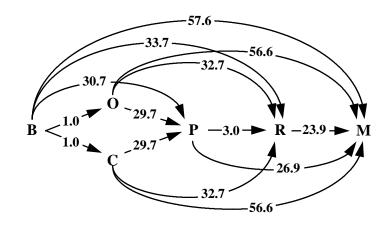
 M
 57.6

Directed Acyclic Graph: (transitive reduction)



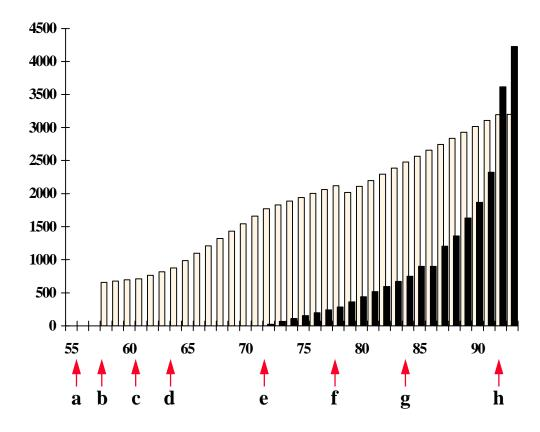
arclengthB, O1.0B, C1.0O, P29.7C, P29.7P, R3.0R, M23.9

Directed Acyclic Graph: (transitive closure)



arc length B, O 1.0 B, C 1.0 B, P 30.7 B, R 33.7 57.6 B, M O, P 29.7 O, R 32.7 O, M 56.6 C, P 29.7 C, R 32.7

This line, and the material below the line, are for identification purposes only, and are NOT part of the figure.



This line, and the material below the line, are for identification purposes only, and are NOT part of the Manuscript

Figure.

Figure